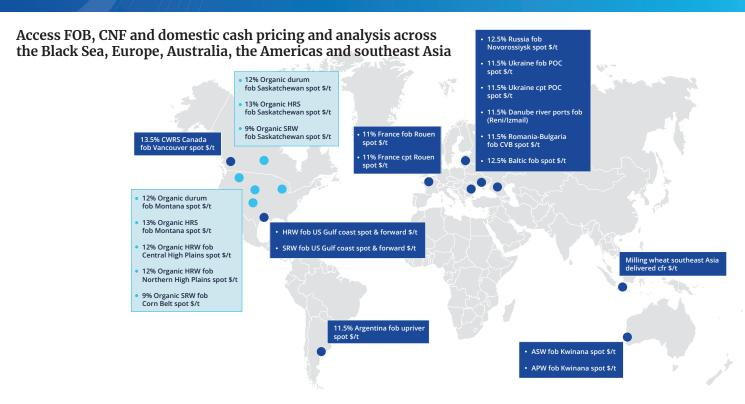
Argus Global Wheat Coverage

Price discovery, market intelligence, fundamentals & forecasting for the key wheat exporting and importing regions



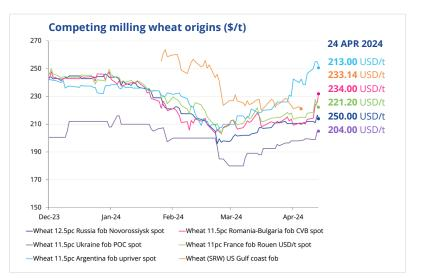
We connect the supply chain from crop planting intentions, all the way through to CNF delivery



How is Argus wheat pricing used?

Argus conventional wheat pricing is used widely as a reference price when market participants are negotiating deals. More specifically, our Ukraine wheat pricing is used for tax purposes and many of our global wheat price assessments are used by trade financiers to value collateral against.

Argus organic wheat pricing covers 6 commercial varieties of wheat and is used to understand regional prices, negotiate prices on the buy and sell side of deals, produce procurement budgets for major organic wheat buyers, satisfy third-party audit requirements and manage price risk.





Delivered CNF wheat pricing

The market's only assessed delivered wheat pricing for the key southeast Asian importing region, the Argus **multi-origin** destination index has been designed with the specific aim of offering market participants a **liquid year-round price**.



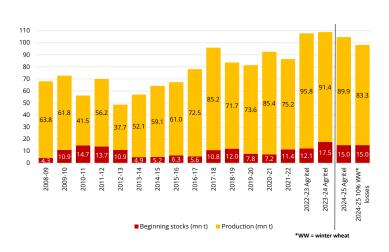


I We delve deep into the domestic markets

Description	Units	Period	Price Low	Price	Price High	Change	Date
Milling wheat Ukraine dap Constanta USD/t spot	USD/t	spot	202.00	207.000	212.00	0.000	19 Apr 24
Milling wheat Ukraine dap Izov spot	USD/t	spot	180.00	187.500	195.00	2.500 -	19 Apr 24
Wheat 11.5pc Ukraine cpt POC spot	USD/t	spot	172.00	174.000	176.00	0.000	19 Apr 24
Wheat 11.5pc Ukraine cpt Reni/Izmail spot	USD/t	spot	180.00	183.000	186.00	1.000 📤	19 Apr 24
Wheat 11pc France cpt Rouen (flat) spot	Euro/t	spot	204.00	204.50	205.00	0.50 🔺	19 Apr 24
Wheat feed grade Ukraine cpt POC spot	USD/t	spot	159.00	162.000	165.00	2.000 📤	19 Apr 24

Proprietary Argus forecasts

Russia wheat supply



Exclusive Black Sea crop tours insight

Benefit from our unique reports on wheat crop developments in Russia, Ukraine and Romania, thanks to our network of local partners. We also conduct a corn crop tour in Ukraine in the summer. Receive updates at key moments of the marketing year in November, April and June, including:

- Crop conditions on regional and national levels
- Pictures of the fields
- Our methodology and conclusions
- Production estimates

Hard-to-find fundamentals data and vessel line-up

Download historical data, including wheat tender information:

Wheat tender database					
State importer	Country	Latest data for			
GASC	Egypt	20 Mar 2024			
OAIC	Algeria	19 Mar 2024			
ODC	Tunisia	4 Apr 2024			
GFSA (SAGO)	Saudi Arabia	29 Mar 2024			
ТСР	Pakistan	27 Dec 2023			
MIT	Jordan	2 Apr 2024			
ТМО	Turkey	5 Mar 2024			

Argus AgriMarkets

Market insights, cash prices, tradeflows and S&D data for grains, oilseeds and vegoils

Argus AgriMarkets Outlook

Foreasts and analytics for the grains, oilseeds and vegoil markets

Any questions? Contact us: agriculture-m@argusmedia.com

Australian vessel line-ups

	-			
Estimated departure	Vessel	Likely cargo	Volume	Loading port
21 Mar 24	Ken Yo	Wheat	30,000	Mackay
22 Mar 24	CMB Teniers	Wheat	55,000	Portland
22 Mar 24	CMB Floris	Wheat	30,000	Portland
23 Mar 24	Ultra Leopard	Wheat	60,000	Esperance
23 Mar 24	African Weaver	Wheat	30,000	Port Giles
24 Mar 24	Ocean Sukses	Wheat	51,000	Kwinana
26 Mar 24	Qi Xian Ling	Wheat	30,000	Kwinana
26 Mar 24	Star Maine	Wheat	57,000	Kwinana
28 Mar 24	African Woodstar	Wheat	25,000	Portland
29 Mar 24	Port Phillip	Wheat	24,000	Melbourne
31 Mar 24	TBC	Wheat	33,000	Kwinana
5 Apr 24	Ince Ilgaz	Wheat	50,000	Port Kembla
12 Apr 24	Amaryllis	Wheat	55,000	Melbourne
14 Apr 24	Leonardo	Wheat	57,000	Geelong
14 Apr 24	Bunun Zest	Wheat	36,000	Brisbane
14 Apr 24	New Journey	Wheat	35,000	Portand
16 Apr 24	ASL Luna	Wheat	36,000	Brisbane
17 Apr 24	Darya Ganga	Wheat		Portland
20 Apr 24	HSL Chicago	Wheat	19,000	Portland
20 Apr 24	VSC Castor	Wheat	42,000	Port Kembla
20 Apr 24	Centurion Mevia	Wheat	33,000	Brisbane
22 Apr 24	Schuyler Trader	Wheat		Geelong
28 Apr 24	VSC Castor	Wheat	20,000	Newcastle
28 Apr 24	Anna-Meta	Wheat	55,000	Port Kembla
5 May 24	Seastar Hawk	Wheat	39,000	Portland

